Worksheet 3.2

In Exercises 1-2, determine whether the statement is true or false. If it is false, rewrite it as a true statement.

- 1. Data at the ordinal level are quantitative only.
- 2. For data at the interval level, you cannot calculate meaningful differences between data entries.

In Exercises 3-5, determine whether the data are qualitative or quantitative.

- 3. The telephone numbers in a telephone directory.
- 4. The daily high temperatures for the month of July.
- 5. The lengths of songs on an MP3 player

In Exercises 6-8, determine whether the data are qualitative or quantitative and identify the data set's level of measurement. Explain your reasoning.

- 6. **Football** The top five teams in the final college football poll released in January 2007 are listed. (Source: Associated Press)
 - 1. Florida
- 2. Ohio State 3. LSU
- 4. USC
- 5. Boise State
- 7. **Politics** The three political parties in the 110th Congress are listed below.

Republican

Democrat

Independent

8. **Fish Lengths** The lengths (in inches) of a sample of striped bass caught in Maryland waters are listed. (Adapted from: National Marine Fisheries Service, Fisheries Statistics and Economic Division)

16 17.25 19

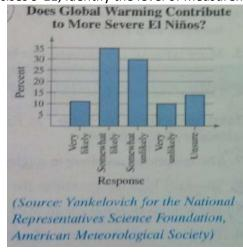
18.75 21

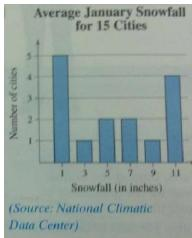
20.3

19.8 2

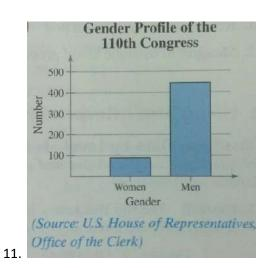
21.82

In Exercises 9-11, identify the level of measurement of the data listed on the horizontal axis in the graph.





10.



- 12. The following appear on a physician's intake form. Identify the level of measurement of the data. (4 pts)
 - a. Temperature
 - b. Allergies
 - c. Weight
 - d. Pain Level (scale of 0 to 10)